

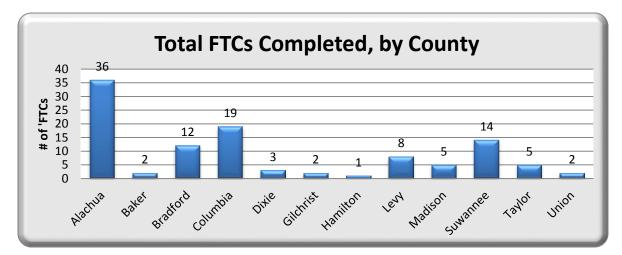
Family Team Conferencing

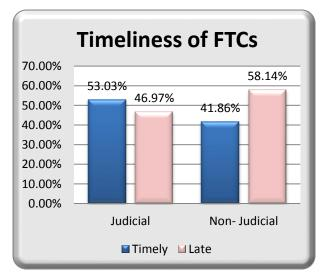
Data for Q2, 2016

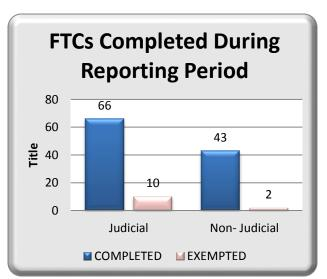
April 1, 2016- June 30, 2016

Data Highlights:

- Total number of **FTCs completed** during this period: 109
 - o 43 (39.5%) of these were for Non-Judicial cases and 66 (60.5%) were for Shelter cases
 - o 108 (99.1%) of these FTCs were planned and facilitated by FTC staff members
 - 0 12 (9.9%) FTCs were exempt (10 were for Judicial cases, 2 were for Non- Judicial cases)
- Participants:
 - o Average number of attendees is 4.3 people (including Facilitator and FCC)
 - Average number of non-professional attendees is 2.7 people
 - This ratio is in accordance with our target that professional participants will not outnumber family supports who attend FTCs
- 179 unique service types were authorized from FTCs completed during this period
- The average number of calendar days to complete FTCs was 27.86 days (target is 25 calendar days)







Completed by Toni Spoliansky, FTC Manager

July 5, 2016